# **NEMA 4X ENCLOSURE**

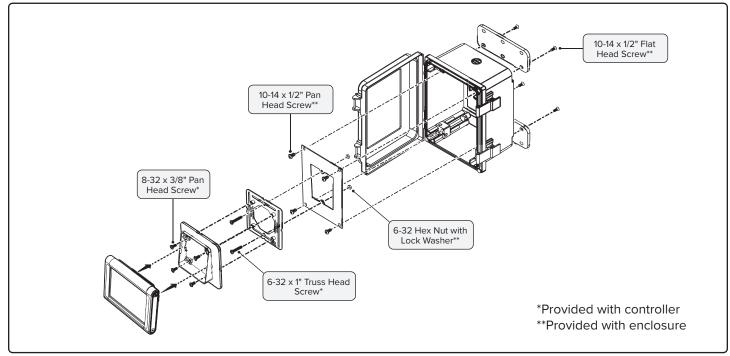


- MARNING: Disconnect power to the installation locations before installing the fan and controller!
- MARNING: Installation work and electrical wiring must be done by qualified person(s) in accordance with all applicable codes and standards, including fire-rated construction. Incorrect assembly can cause electric shock or damage the motor and the controller.
- 🖄 WARNING: Installation must be in accordance with the requirements set forth by the National Electrical Code (NEC), ANSI/NFPA 70, and all national and local codes.

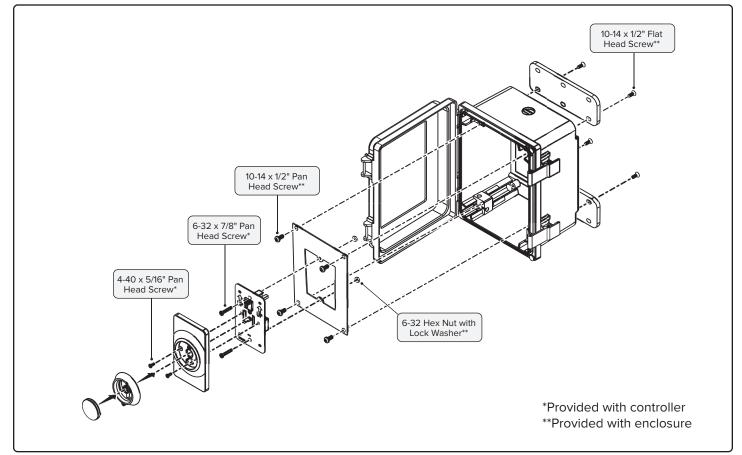
## 10-14 x 1/2" Flat Head Screw\* 10-14 x 1/2" Pan Head Screw\* 6-32 x 1" Truss Head Screw\* 6-32 Hex Nut with Lock Washer\*\* \*Provided with controller \*\*Provided with enclosure

#### STANDARD CONTROLLER

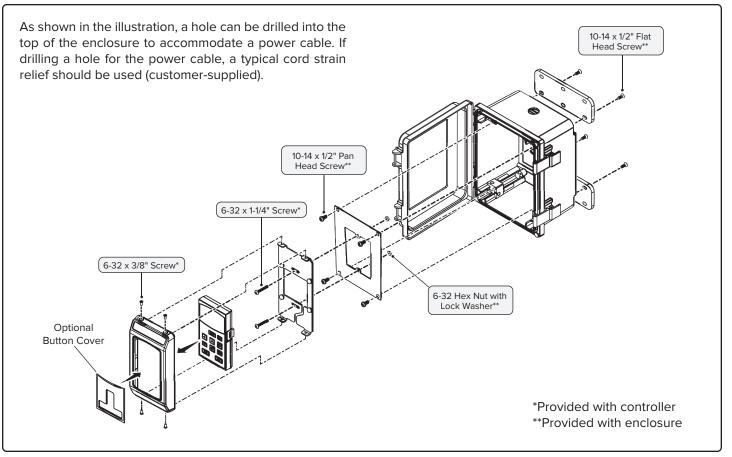
#### **BAFCON CONTROLLER**



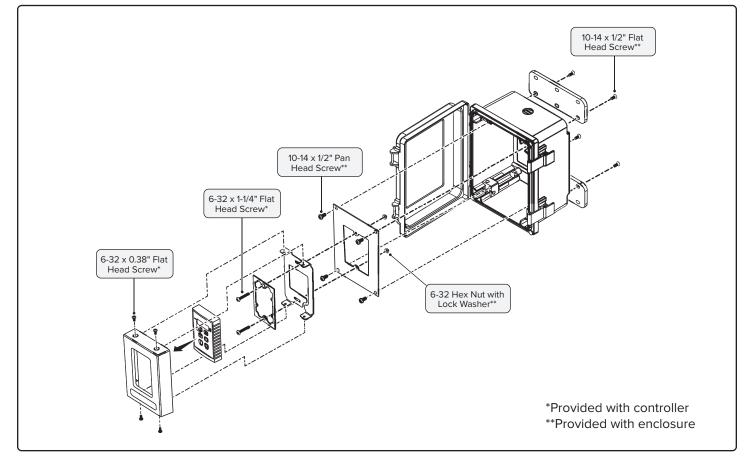
#### $\textbf{ESSENCE}^{\circ} \textbf{ WALL CONTROLLER}$



#### **POWERFOIL®X SERIES KEYPAD CONTROLLER**



### POWERFOIL® & BASIC 6® KEYPAD CONTROLLER





bigfans.com/support



© 2019 DELTA T LLC ALL RIGHTS RESERVED.